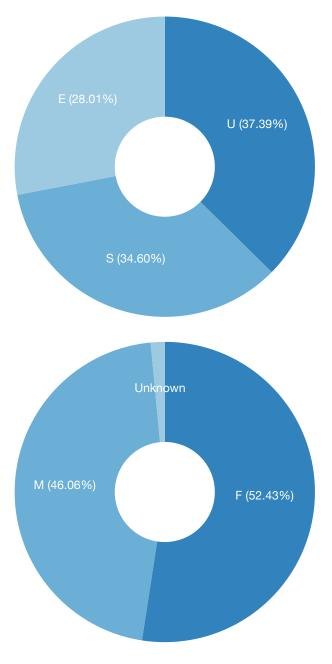
Aristotle's Voter Analysis Report

Wisconsin 7/16/2019 11:34 AM Query: (Exclude Deceased AND Exclude Movers) Count: 5,402,623

Party Affiliation			
U	Unaffiliated/Non Affiliated	2,020,115	37.39%
s	Inferred Republican	1,869,237	34.60%
Е	Inferred Democrat	1,513,271	28.01%

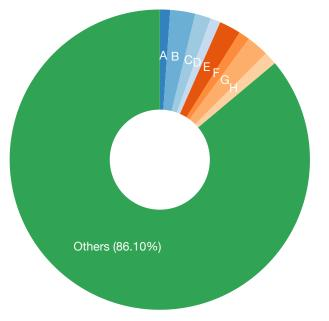


Gender

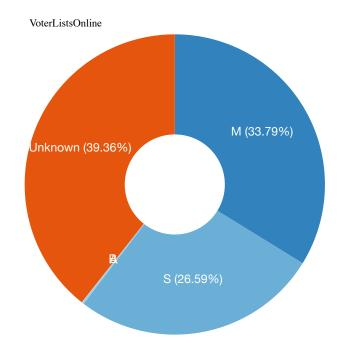
F	Female	2,832,694	52.43%
М	Male	2,488,192	46.06%
	Unknown	81,737	1.51%

Estimated Household Income

А	Under \$10,000	59,904	1.11%
В	\$10,000 - \$14,999	145,315	2.69%
С	\$15,000 - \$19,999	92,550	1.71%
D	\$20,000 - \$24,999	58,711	1.09%
Е	\$25,000 - \$29,999	125,131	2.32%
F	\$30,000 - \$34,999	64,695	1.20%
G	\$35,000 - \$39,999	128,673	2.38%
Н	\$40,000 - \$44,999	75,991	1.41%
I	\$45,000 - \$49,999	140,251	2.60%
J	\$50,000 - \$54,999	93,881	1.74%
κ	\$55,000 - \$59,999	155,723	2.88%
L	\$60,000 - \$64,999	140,664	2.60%
М	\$65,000 - \$74,999	242,734	4.49%
Ν	\$75,000 - \$99,999	673,753	12.47%
0	\$100,000 - \$149,999	716,621	13.26%
Ρ	\$150,000 - \$174,999	90,515	1.68%
Q	\$175,000 - \$199,999	132,424	2.45%
R	\$200,000 - \$249,999	105,113	1.95%
S	\$250,000+	115,698	2.14%



Household Marital Status				
М	Married	1,825,326	33.79%	
S	Single	1,436,782	26.59%	
А	Inferred Married	10,551	0.20%	
В	Inferred Single	3,491	0.06%	
	Unknown	2,126,473	39.36%	

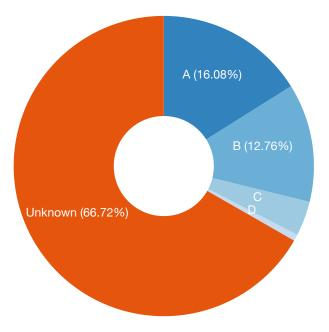


C (83.33%)

Inferred Ethnicity

С	Caucasian	4,501,952	83.33%
В	African American	252,721	4.68%
н	Hispanic	114,288	2.12%
А	Asian	52,072	0.96%
	Unknown	481,590	8.91%

Education Level			
A	Completed High School	868,659	16.08%
В	Completed College	689,447	12.76%
С	Completed Graduate School	201,769	3.73%
D	Attended Vocational/Technical	37,884	0.70%
	Unknown	3,604,864	66.72%



VoterListsOnline

Religion

Ρ	Protestant	2,110,626	39.07%
С	Catholic	746,364	13.81%
J	Jewish	109,103	2.02%
В	Buddhist	30,135	0.56%
0	Eastern Orthodox	29,772	0.55%
Ι	Islamic	13,794	0.26%
Н	Hindu	7,712	0.14%
G	Greek Orthodox	6,354	0.12%
S	Shinto	3,590	0.07%
L	Lutheran	2,054	0.04%
K	Siku	503	0.01%
М	Mormon	4	0.00%
	Unknown	2,342,612	43.36%

